"Let food be thy medicine..."

Hippocrates ~ 400 BC

How are YOU bumping up your immune system in these virulent times?

Let Food & HERBS be thy Preventative Medicine!

Here are a few simple ideas to help keep you and your loved ones healthy and well!



Disclaimer

This information is not intended to replace the advice from your health care provider but to encourage you to be proactive with your health practices at home, in the kitchen and in your garden to maintain your good health! If you're immune compromised or catch the virus, please discontinue taking these herbs and consult with your health care provider.

Even though herbs have been used as food and medicine for millennia, information about the nutritional and medicinal effects of herbs is constantly evolving. I share the most current research I've collected from a variety of respected Herbalists and health practitioners, as well as my own experiences and observations. Over time, with new discoveries, this material will likely change. Stay curious, continue to read and enjoy keeping up with the latest studies and findings.

My goal is to add to your nourishing ways, excite your senses and offer a variety of healthy lifestyle choices in pursuit of optimal wellness. These are some of the ways we enhance our health and vitality, especially when there viruses lurking!



HOW CAN YOU STAY HEALTHY?

- **©** BE ACTIVE!
- **© SLEEP DEEP!**
- **© MANAGE YOUR STRESS!**

EAT WELL including DAILY:

PROBIOTIC food/beverages

PREBIOTIC food

RAINBOW OF COLOURS with FOOD DIVERSITY

HERBS, on the side, as preventative medicine

DAILY PROBIOTICS to enhance your microbiome

FERMENTED FOOD & BEVERAGES

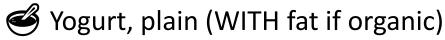
(Buy organic "preventative medicine" if at all possible)

















Pickles, olives (fermented)

Sourdough bread



DAILY PREBIOTICS to enhance your microbiome

Indigestible plant fibre that feeds your "good" bacteria (Buy organic "preventative medicine" if at all possible)













Plantain Bananas

Barley

Kiwi with peel

Chicory Root









Flaxseed

Cassava Root

Wheat Bran

Seaweed

Sweet potato

Herbal Infusions

IMMUNE BOOSTING DECOCTIONS

Decocting nutritious, health promoting herbs is an easy process!

Place a handful or two of dried roots and/or berries in a pot.

Cover with water and boil 30+ mins. with the lid on.

Strain and sip throughout the day, warm, or use broth in these recipes:



ANTI-VIRAL BREW

Elder Berries
Astragalus Root
Ginger Root
Drink an ounce, warmed, 2-3x/day

BRUNCH OATMEAL

Astragalus, Oatstraw & Cinnamon
Decoction (5 Cups)
to cook 2 Cups rolled oats
Once cooked, add:
Blueberries
Plain Kefir (ideally organic with fat)
Ground flaxseed
Coconut oil
Turmeric powder
(on at least one bite!)

These medicinal herbs should also help to enhance your immune system



MEDICINAL MUSHROOMS...

(Reishi, Maitake, Shitake and Cordyceps)

are potent adaptogens that enhance immune function in a variety of ways,

strengthening immune system function


reducing inflammation

balancing antibody levels

enhancing internal organ function.

as an excellent preventative tonic





PREVENTATIVE MEDICINE BROTH!

Decoct MEDICINAL MUSHROOMS Reishi, Maitake, Shitake +/or Cordyceps with **ASTRAGLUS ROOT GINGER ROOT** TURMERIC ROOT USNEA LICORICE ROOT **OATSTRAW SEAWEED NETTLE THYME**

Simmer for 8-10 hours in a crock pot or soup kettle. STRAIN, pour broth into ice cube trays and freeze. Melt a cube & take 1 TBSP, 2-3x/day, warm. (NOT cold) Swish in mouth & gargle before swallowing.

PREVENTATIVE CHAI DECOCTION

Brew up this delicious, warming beverage and drink a couple cups daily!

- Place astragalus roots, oatstraw/milky oats and/or green tea leaves in a pot.
- Cover with water

Add your favourite chai spices:

- Cinnamon sticks
- Ginger slices
- Cloves
- Cardamom pods
- Star Anise
- Fennel seeds
- Peppercorns
- Dried orange peel



- Boil for 30 minutes and add milk (of your choice) to taste.
- Inhale the essence DEEP into your lungs as you sip slowly & appreciate the bounty and generosity of herbal delight!



DRINK NOURISHING HERBAL INFUSIONS!

- Put a few handfuls (~1 oz.) dried herb in a Mason jar.
- Pour boiling water over the herbs to the *very top* of the jar and cover.
- Infuse at least four hours (or overnight)
- Strain, composting herbs, and drink either cold or hot.
- Refrigerate any extra for the next day.
- Sip throughout the day for an immune boosting, nerve nourishing, health promoting beverage.
- Enjoy 2-4 cups throughout the day!

My favourite health supporting herbs these days include **Holy Basil** (Ocimum sanctum), **Stinging Nettle** (Urtica dioca), **Hyssop** (Hyssopus officinales), **Heal-All** (Prunella vulgaris), **Lemon Balm** (Melissa officinale), **Linden** (Tilia sp.), **Elder flower** (Sambucas canadensis) and **Oats** (Avena sativa), brewed one at a time, or in a combination of 3. Think positive, grateful, healthy thoughts as you sit, inhale and savour your nourishing tonic.

Enjoy a member of the Rose family DAILY!

- Support your Immune System
- Strengthen your nerves
- Balance your hormones
- Nourish your heart
- High Vitamin C source
- High in Flavonoids
- Delight your senses!

HOW MANY MEMBERS CAN YOU LIST?





ROSE FAMILY MEMBERS

Amygdaloideae

stone fruits and relatives (genus Prunus)

- almond (Prunus dulcis)
- (Prunus armeniaca)
- (Prunus spinosa)
- cherry (various *Prunus* species)
- cherry laurel (Prunus caroliniana and P. laurocerasus)
- chokecherry (Prunus virginiana)
- <u>nectarine</u> (Prunus persica)
- peach (Prunus persica)
- **Splum** (various *Prunus* species)

Maloideae

apple and relatives (genus Malus)

- **Sapple** (Malus domestica)
- crab apple (various Malus species)
- **Exercise :** (genus *Cotoneaster*)
- firethorn (genus Pyracantha)
- flowering quince (genus Chaenomeles)
- hawthorn (genus Crataegus)
- **Solution** (Eriobotrya japonica)
- medlar (Mespilus germanica)
- mountain ash (genus Sorbus)
- pear (Pyrus communis)
- Squince (Cydonia oblonga)
- Serviceberry (genus Amelanchier)

More ROSE FAMILY MEMBERS

Brambles (genus Rubus)

- blackberry (various Rubus species)
- boysenberry (Rubus ursinus)
- (Rubus chamaemorus)
- dewberry (Rubus species)
- (Rubus loganobaccus)
- raspberry (various Rubus species)
- burnet (genus Sanguisorba)
- **Cinquefoil** (genus *Potentilla*)
- lady's mantle (genus Alchemilla)
- mountain mahogany (genus Cercocarpus)
- **<u>Rose</u>** (genus *Rosa*)
- shrubby cinquefoil (genus Dasiphora)
- strawberry (genus Fragaria)

Spiraeoideae

- **Egoatsbeard** (Aruncus dioicus)
- Spirea (genus Spiraea)

Rosoideae

- (genus Agrimonia)
- avens (genus Geum)

SOURCE: <u>The Editors of Encyclopaedia Britannica</u> Revised and updated by <u>Melissa Petruzzello</u>, Assistant Editor.

Eat more Garlic and the entire allium family!







DOUBLE the dose in every recipe!

GARLIC is widely used around the world as an:

- Immune system support herb
- MANTIMICROBIAL! It kills disease-causing bacteria
- © Effective anti- viral for colds, lung and sinus infections, ear infections and antibiotic resistant pneumonia
- Ally to increase our resistance to inFLUenza virus and additional secondary bacterial infections
- (6) INULIN/Prebiotic source and digestive system enhancer

MAKE A TASTY IMMUNE SYSTEM BOOSTING MINERAL-RICH TONIC BY:

- soaking peeled garlic cloves in apple cider vinegar (or wine vinegar) for six weeks.
- Add a few sprigs of rosemary, basil or oregano for extra flavour and nourishment.
- Slice the pickled garlic into soups and salads or serve them on crackers or sandwiches.
- Use the vinegar liberally on salads and cooked vegetables.

Garlic Greens: Cook a pot of greens (kale, collards, nettle, chard, purslane, rapini...) until cooked through and wilted. While the greens are still hot, add 2-4 cloves thinly-sliced or minced garlic, 2 tablespoons olive oil, and 1 tablespoon tamari or miso. Eat hot or cold.

Garlic Honey: Put unpeeled (Important! Leave peels on!) fresh garlic cloves in a small jar. Cover completely with honey. Lid and label. Ready to use in 24 hours.

Garlic Vinaigrette: Press 2 large garlic cloves into a jar. Add equal parts olive oil and vinegar... ideally your herbal vinegar! Add salt, pepper and herbs of choice. Shake well and pour over salad or veggies.

HERBAL VINEGARS





At this snow-covered time of year you'll have to buy herbs at your local market, or support the amazing, local greenhouse efforts at Lufa (www.montreal.lufa.com).

Fill a jar with dandelion, thyme, rosemary, oregano, shiso or any other aromatic herb.

Cover with apple cider or wine vinegar to the top of the jar, and screw lid tight.

Label and date your vinegar.

Place in a dark, cool place for 4-6 weeks.

Strain, bottle and label your vinegar, and liberally splash it on salads and veggies for an extra dose of minerals and flavour!

NEEDHERBS? Enjoy primo products from these local herbalists:

Blueberry Jams www.blueberryjams.wordpress.com

Herboristerie Aux 5 Vents www.herboristerieaux5vents.ca

HERBS on the Side Educational Herb Sanctuary www.herbsontheside.com

Naughty Nettles www.welovenettles.ca

With gratitude to my wonderful teachers...

Bellebuono, Holly www.hollybellebuono.com

The Essentail Herbal for Natural Health, Roost Books, Mass. 2012

Edwards, Gail Faith www.blessedmaineherbs.com

Opening Our Wild Hearts to the Healing Herbs, Ash Tree Publishing, NY 2000

Rosalee de la Foret. www.herbalremediesadvice.org

Alchemy of Herbs: Transform Everyday Ingredients into Foods & Remedies That Heal, Hay House Inc.; 2017

Gladstar, Rosemary www.sagemountain.com

Herbs for Longevity & Well-Being, Storey Books, Pownal, VT 1999 Family Herbal, Storey Books, Mass. 2001

Weed, Susun S. www.susunweed.com

Healing Wise...The Wise Woman Way, Ash Tree Publishing, 1989
The Wise Woman e-zine

For a ton of herbal information to strengthen your immune system and try to prevent the **Coronavirus**:

Buhner, Stephen Harrod:

https://www.stephenharrodbuhner.com/wp-content/uploads/2020/03/coronavirus.txt.pdf?fbclid=IwAR2s3ge2jhvto-


nLKr9Rky0cYj4Z6 fnXJSK7Fa9yn92TYvmrPBhaWi9kzY

Gail Faith Edwards:

https://www.blessedmaineherbs.com/pecoprcabyga.html? mc_cid=daeee787c0&mc_eid=eae03e0f0c Aviva Romm/ https://avivaromm.com/category/covid-19/

7Song:

http://7song.com/wp-content/uploads/2020/03/An-Herbalist's-Notes-the-on-COVID-19-Virus.pdf?fbclid=IwAR1ac3lw5tMwGbzVry5nCc2U7slk_3-V5hwdBU7onM2jkvaWtouOV_37b3c&mc_cid=daeee787c0&mc_eid=eae03e0f0c



LIVE ACTIVELY!

EAT COLOURFULLY!

GET OUT IN YOUR GARDEN!!

Interested in LEARNING MORE ABOUT HERBS, and how to identify them?

Sign up for
Intro to Herbalism
May 27- June 24, 2020
at
Ecole Setsuko
www. ecolesetsuko.ca





www.herbsontheside.com
Medicinal Meadow & Educational Herbal Sanctuary

Join our Provincial Herbalist Guild and support Herbalism in Quebec!

celebrate traditional Herbalism at our Bilingual Medicinal Herb Festival, June 13th, 2020

MEDICINAL HERB FESTIVAL

CELEBRATE GOLDENROD & Traditional Herbalism

Venez fêter LA VERGE D'OR with la Guilde des HERBORISTES à Montréal

SATURDAY, LE 13 JUIN

de 13h à 18h

au Grand Potager, at the Verdun Greenhouses

7000, boulevard LaSalle





http://www.guildedesherboristes.org